# KKR

# 5 Things to Know From KKR's 2024 Mid-Year Outlook

Global Macro Trends | July 2024



Henry H. McVey Head of Global Macro & Asset Allocation henry.mcvey@kkr.com



Paula Campbell Roberts Chief Investment Strategist for Global Wealth paula.campbellroberts@kkr.com

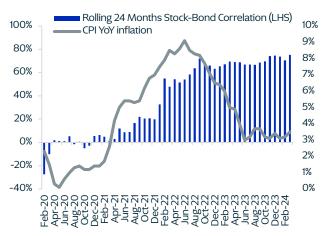
The Global Macro, Balance Sheet & Risk team recently published its Mid-Year Outlook for 2024: Opportunity Knocks detailing where the team continues to see compelling investment opportunities across the global macro landscape. Below, we have taken five key ideas from the Mid-Year and provided considerations specific to our financial advisor and individual investor partners. These views also complement and carry over to our latest Global Wealth Investment Playbook. While we do think that stronger growth and more favorable central bank policy should help support risk assets as we head into 2025, we continue to caution that it will likely be bumpy.

1

While we remain cautiously optimistic about global economic growth, especially in the U.S. and Japan, this year we are tracking closely pockets of weakness especially in consumer segments across geographies. Moreover, Tectonic Shifts including the energy transition, the rebalancing of labor dynamics, the emergence of AI, and a shift from "Benign Globalization" to "Great Power Competition," which altogether result in massive fiscal spending, are upholding the new investing regime defined by an elevated inflationary bias, which is driving a higher correlation between stocks and bonds. We think investors should shift from the traditional 60/40 allocation to help overcome this increasing correlation between stocks and bonds. In our view, incorporating Alternatives is one way to boost diversification benefits.

**Exhibit 1:** Despite Inflation Falling on a Cyclical Basis, the 'New' Positive Relationship Between Stocks and Bonds Remains Strong

## U.S. Stock-Bond Correlation and U.S. CPI, %



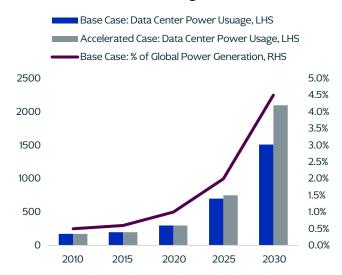
Data as at March 31, 2024. Model retrained on a monthly basis to better reflect latest CPI inflation trends. Source: Bloomberg, KKR GBR analysis.

2

The scaling of Artificial Intelligence requires substantial investment in energy infrastructure, semiconductor fabs, and data centers. While demand for these assets is increasing, most developed economies don't have the infrastructure in place to meet this need and many governments lack the fiscal capacity to meet the demands. Advisors may wish to consider *Private Infrastructure* as a way to tap into global megatrends like Artificial Intelligence and the Energy Transition.

**Exhibit 2:** Hyperscaler Data Centers Which Are the Biggest and Fastest Growing Part of the Market, Require More Energy, Racks, and Cooling Systems, Offering Compelling Opportunities in Infrastructure

# Global Data Center Power Usage Per Year, TWh



Data as at March 31, 2024. Source: SemiAnalysis.

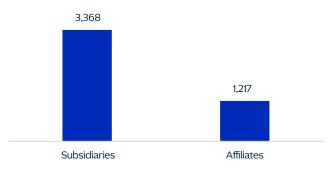
In our view, incorporating Alternatives is one way to boost diversification benefits.

3

We believe that Japan is undergoing an economic reawakening, which is largely being driven by favorable monetary policy and targeted corporate reform. Consistent with this view, we think that the corporate carve-out opportunity in Japan, especially in Private Equity, remains compelling given the existence of larger conglomerates with non-core assets. There is also an opportunity to separate attractive real estate holdings from a company's core business to unlock value. That said, we do expect the yen to remain weaker for longer and highly volatile, so we encourage Advisors to hedge appropriately.

**Exhibit 3:** We Expect Divestments in Japan's Corporate Carve-Out Arena to Continue

# Top Five Select Japan Conglomerates Number of Subsidiaries and Affiliates



Subsidiaries refer to subsidiaries with consolidated financial statements. Affiliates refer to unconsolidated subsidiaries. Data as at March 31, 2022. Source: Company disclosures.

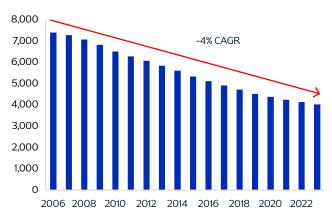
4

We strongly believe Private Credit should be a **permanent allocation** in an individual's portfolio. Today we view attractive opportunities in Asset-Based Finance (ABF) and see it as a more interesting destination for new capital on a relative value basis versus other areas of Private Credit. ABF offers

collateral protection as well as healthy yields, which is especially interesting, given spreads in the High Yield market are thin. In other Credit verticals, despite recent spread tightening, **Real Estate Credit** remains attractive.

**Exhibit 4:** Banks Have Reduced Lending Activity for a Large Cohort of Creditworthy Borrowers, Increasing Demand for Private Lending. Recent Bank Turmoil Has Also Caused Further Tightening

### Total Number of U.S. Commercial Banks, %



Data as at June 30, 2024. Source: Bloomberg.

We think that the corporate carve-out opportunity in Japan, especially in Private Equity, remains compelling given the existence of larger conglomerates with non-core assets.

5

High net-worth individuals tend to want to own longer duration tax-efficient assets. We believe participating in reinsurance transactions, which offer both attractive tax-deferred features as well as low correlation to public markets, is one interesting way to complement other yield-oriented asset classes such as Private Credit, especially as more insurers are looking for partners to reinsure their policies, such as in block transactions, to free up capital for buybacks and/or to write new policies. Beyond relatively stable returns and solid yield, the asset class's low correlation to more traditional fixed income is a compelling alternative which we suggest Financial Advisors consider more closely.

**Exhibit 5:** Historically Reinsurance Transactions Have Had Low Correlation to Other Public and Private Assets

# Correlation of Asset Classes (2012-2023)

	Stocks	Bonds	Private Equity	Private Credit	Private Infrastructure	Private Real Estate	Reinsurance Transactions
Stocks	1.0	-0.1	0.8	0.7	0.5	0.4	-0.3
Bonds	-0.1	1.0	-0.1	-0.3	-0.1	-0.3	0.1
Private Equity	0.8	-0.1	1.0	0.7	0.7	0.6	-0.2
Private Credit	0.7	-0.3	0.7	1.0	0.4	0.5	-0.3
Private Infrastructure	0.5	-0.1	0.7	0.4	1.0	0.6	-0.2
Private Real Estate	0.4	-0.3	0.6	0.5	0.6	1.0	0.1
Reinsurance Transactions	-0.3	0.1	-0.2	-0.3	-0.2	0.1	1.0

Data as at December 31, 2023. Source: Cambridge Associates, Bloomberg, KKR GBR analysis.

In sum, we are inclined to maintain a pro-risk posture, but remain vigilant, especially around certain areas of consumer spending. While we have mostly highlighted opportunities in private markets, we see some opportunities in public markets too, e.g., in the home building and biotech sectors. However, given our expectations for the macro environment, we believe an investing *Regime Change* requires a shift from the traditional 60/40 allocation. By incorporating private asset classes, our work suggests that allocators of capital can achieve higher diversification, hedge against inflation, and boost their return potential over the next five years.

High net-worth individuals tend to want to own longer duration tax-efficient assets. We believe participating in reinsurance transactions, which offer both attractive tax-deferred features as well as low correlation to public markets, is one interesting way to complement other yield-oriented asset classes such as Private Credit.

# **Important Information**

The views expressed in this presentation are the personal views of Henry McVey of Kohlberg Kravis Roberts & Co. L.P. (together with its affiliates, "KKR") and do not necessarily reflect the views of KKR itself or any investment professional at KKR. This presentation is not research and should not be treated as research. This presentation does not represent valuation judgments with respect to any financial instrument, issuer, security or sector that may be described or referenced herein and does not represent a formal or official view of KKR. This presentation is not intended to, and does not, relate specifically to any investment strategy or product that KKR offers. It is being provided merely to provide a framework to assist in the implementation of an investor's own analysis and an investor's own views on the topic discussed herein.

The views expressed reflect the current views of Mr. McVey as of the date hereof and neither Mr. McVey nor KKR undertakes to advise you of any changes in the views expressed herein. References to "we", "us," and "our" refer to Mr. McVey and/or KKR's Global Macro and Asset Allocation team, as context requires, and not of KKR. Opinions or statements regarding financial market trends are based on current market conditions and are subject to change without notice. References to a target portfolio and allocations of such a portfolio refer to a hypothetical allocation of assets and not an actual portfolio. The views expressed herein and discussion of any target portfolio or allocations may not be reflected in the strategies and products that KKR offers or invests, including strategies and products to which Mr. McVev provides investment advice to or on behalf of KKR. It should not be assumed that Mr. McVey has made or will make investment recommendations in the future that are consistent with the views expressed herein, or use any or all of the techniques or methods of analysis described herein in managing client or proprietary accounts. Further, Mr. McVey may make investment recommendations and KKR and its affiliates may have positions (long or short) or engage in securities transactions that are not consistent with the information and views expressed in this document.

This presentation has been prepared solely for informational purposes. The information contained herein is only as current as of the date indicated, and may be superseded by subsequent market events or for other reasons. Charts and graphs provided herein are for illustrative purposes only. The information in this presentation has been developed internally and/or obtained from sources believed to be reliable; however, neither KKR nor Mr. McVey guarantees the accuracy, adequacy or completeness of such information. Nothing contained herein constitutes investment, legal, tax or other advice nor is it to be relied on in making an investment or other decision.

There can be no assurance that an investment strategy will be successful. Historic market trends are not reliable indicators of actual future market behavior or future performance of any particular investment which may differ materially, and should not be relied upon as such. Target allocations contained herein are subject to change. There is no assurance that the target allocations will be achieved, and actual allocations may be significantly different than that shown here. This presentation should not be viewed as a current or past recommendation or a solicitation of an offer to buy or sell any securities or to adopt any investment strategy.

The information in this presentation may contain projections or other forward-looking statements regarding future events, targets, forecasts or expectations regarding the strategies described herein, and is only current as of the date indicated. There is no assurance that such events or targets will be achieved, and may be significantly different from that shown here. The information in this presentation, including statements concerning financial market trends, is based on current market conditions, which will fluctuate and may be superseded by subsequent market events or for other reasons. Performance of all cited indices is calculated on a total return basis with dividends reinvested. The indices do not include any expenses, fees or charges and are unmanaged and should not be considered investments.

The investment strategy and themes discussed herein may be unsuitable for investors depending on their specific investment objectives and financial situation. Please note that changes in the rate of exchange of a currency may affect the value, price or income of an investment adversely.

Neither KKR nor Mr. McVey assumes any duty to, nor undertakes to update forward looking statements. No representation or warranty, express or implied, is made or given by or on behalf of KKR, Mr. McVey or any other person as to the accuracy and completeness or fairness of the information contained in this presentation, and no responsibility or liability is accepted for any such information. By accepting this presentation in its entirety, the recipient acknowledges its understanding and acceptance of the foregoing statement.

The MSCI sourced information in this presentation is the exclusive property of MSCI Inc. (MSCI). MSCI makes no express or implied warranties or representations and shall have no liability whatsoever with respect to any MSCI data contained herein. The MSCI data may not be further redistributed or used as a basis for other indices or any securities or financial products. This report is not approved, reviewed or produced by MSCI.

